## ECLIPSE MAGNETICS

# Magnetic Lifting & Handling Systems

Safe & efficient handling for manufacturing and assembly lines.

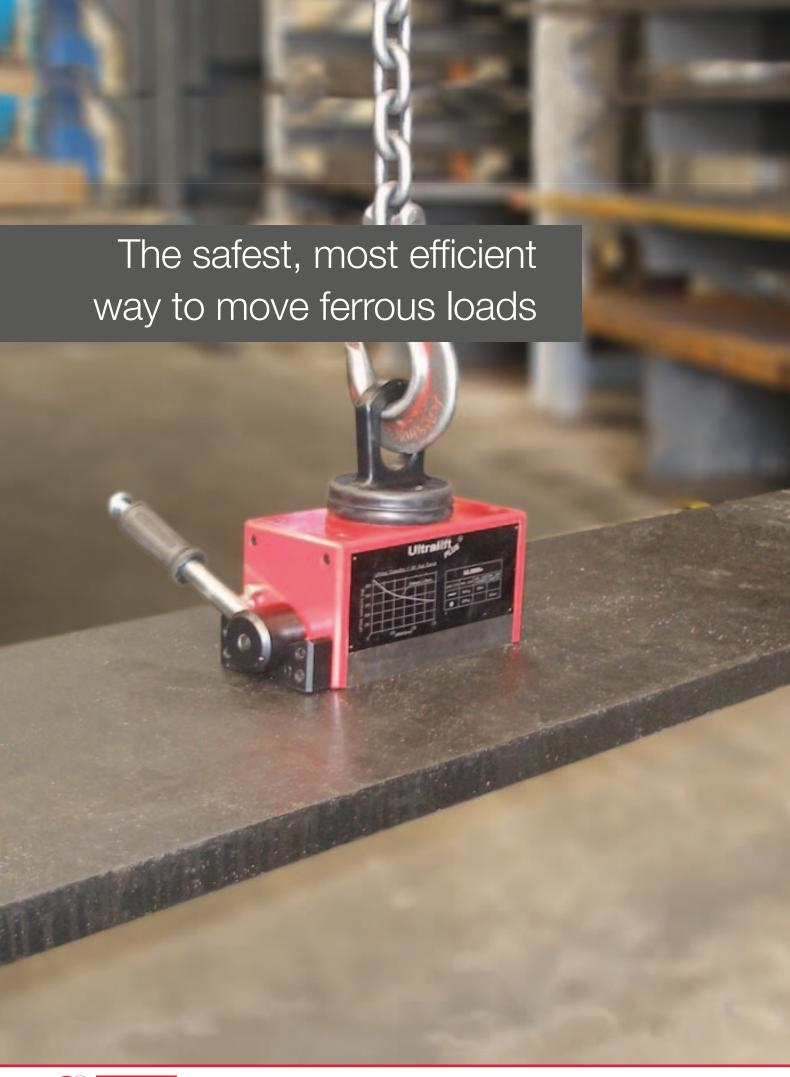












## **Eclipse Magnetics**



100 years of manufacturing excellence



Serving some of the leading names in industry

**JCB** 

Caterpillar

Corus

**TATA Steels** 

**NSK** 

**BMW** 

**Ford** 

**Perkins** 

**Fanuc** 

**ABB** Robotics

Yaskawa

#### A world leader in magnetic technology

With 100 years of experience in the design and manufacture of high performance magnetic systems, we supply critical equipment to some of the leading names in the most demanding industries. Our magnetic technology is widely used in major development projects worldwide, all requiring a guarantee of premium performance.

#### **Designing excellence**

We have a track record of producing high quality products backed by a commitment to total customer service. Our technical application teams have a wealth of experience, ensuring that many of our products are market leading innovations. All manufacturing is carried out using ISO 9001 certified quality management systems. We are also fully conversant with specific industry certifications.

#### **Unrivalled product range**

We serve worldwide markets with extensive magnetic product ranges including:- handling systems, magnetic filtration, foreign body removal systems, magnet assemblies and complex magnetic industrial equipment used in industries such as automotive, aerospace and nuclear. Many of our products are unique and covered by global patents.

#### Worldwide support

We offer worldwide support through our offices in the UK, Canada and China. We also have numerous employees in various territories and a network of technically trained partners to provide local product support.



# Improve your process efficiency

Ultimate speed & efficiency combined with total safety

Eclipse Magnetics' lifting and handling systems are based on fail-safe magnetic technology which delivers world class results. Ideal for applications ranging from light pick and place equipment to heavy steel stock movement, magnetic lifting is the most efficient solution for handling ferrous loads.

In comparison to other methods such as slings, chains, hooks and grabs, magnetic systems present major benefits to manufacturing, assembly and storage sites:-



**Simple, easy use** ready to use in minutes, simple, safe operation.



Increased number of lifts per hour simple on-off operation, engages the load in seconds.



**Total safety....** incorporates numerous fail safe mechanisms.



**Precision lifting** magnetic lifting systems provide a greater lift control.



Single person or automated use complete safety, minimal training, labour efficient.




**Zero running costs** permanent magnetic technology does not require a sustained power source.



Optimises storage space floor space optimised as access only required to one lifting face.



No load damage protects the product finish, ideal for painted or coated surfaces.



## Total Safety – the safest way to lift ferrous loads

Operation safety is the foremost consideration in the design of all our magnetic lifting and handling systems. Permanent magnetic technology with built in fail-safe mechanisms and a 3:1 lift safety factor (Battery lifter 2:1) ensures complete safety for all operations.

All our products comply with HSE regulations and guidelines such as the Lifting Operations and Lifting Equipment Regulations 1998 (LOLER) and the Provision and Use of Work Equipment Regulations 1998 (PUWER) (UK Regulations).

Our permanent lifters are also designed in accordance with ASME BS30.20-2010.



## Magnetic lifting and handling

Optimising process efficiency in diverse applications

#### Raw materials



Our lifting and handling systems are widely used for handling raw materials in primary production stages, such as:-

- Steel stockholders
- Steel production
- Steel fabrication shops
- Forgings and castings
- Tin products
- Coil handling
- Slab and plate transfer
- Profile picking

#### **Manufacturing**



Maximum efficiency combined with total safety are key requirements for demanding manufacturing applications. Our products are widely used in:-

- Yellow goods manufacture
- Feed conveyors
- Digger blades
- Assembly lines
- Machine shops
- Mould making
- Bearing manufacture
- Canned food lines
- Paint cans
- Jar handling systems
- Tin can manufacture
- Turbo manufacture
- Springs
- Brake manufacture
- Engine block manufacture

#### **Automation**



Speed and precision accuracy, for single or multi-part loads, are key reasons why our systems are widely used in automation applications such as:-

- Transfer lines
- Conveyor lines
- Pick and place equipment
- General engineering
- Robotics
- Packaging machinery
- Palletising/depalletising systems

## Give your business the edge.....

A few of our many satisfied customers...



### Tyzak

#### **Machine Blades**

#### **Product: Manually Switched Permanent Magnet (MSPM)**

The company manufacture shearing machine blades from raw black steel stock, the finished product is heat treated and has a ground finish.

Using traditional lifting systems, such as chains and slings, the size and profile of the parts were difficult to handle without marking the surface and edges of the load.

Eclipse Ultralift LM was specified to use at each stage of the process. This has resulted in faster more efficient lifting and now minimal damage occurs to the load during lifting.



#### **JCB**

#### Construction **Equipment**

#### **Products: Electronically Switched** Permanent Magnet (ESPM)

This world renowned construction equipment OEM use ESPMs in many areas of production for clamping and transferring parts.

The ESPMs are used in process stages such as robotic pick and place of hydraulic cylinders and rams. They are used to feed and unload equipment during the manufacturing process. In addition they are used as a means of holding digger arms prior to tag welding.

Simple, fast loading and single surface contact have made a significant contribution to process efficiency.



### **FG Wilson**

#### Generator **Manufacture**

#### **Products: Pneumatically Switched Permanent Magnet (PSPM)**

This company manufacture large gas and diesel generators. Optimag P's were specified for lifting steel sheet which is used in the manufacture of enclosures for the generators.

The Optimags are mounted on a lifting frame. Optimag was the ideal solution for lifting single sheets of 3mm steel. With single face contact and instant clamping to the load, the Optimags improved lifting speeds and efficiency.



## **Leyland DAF Automotive**

**Products: Customised Magnetic Lifter** 

Leyland DAF move thousands of truck components each week around their production and assembly site. It is vital that they have the most efficient, trouble free lifting systems.

Moving leaf springs into position to mount onto axle sub-assemblies was previously a manual process which involved several operatives. Introducing an Optimag P increased speed of the lift and reduced the operation to a single person task.

The spring manufacturer subsequently adopted the same method on their manufacturing line.



## **Optimum Lifting & Handling Solutions**

Important considerations when choosing your product

#### **Permanent Lifters**




Manually Switchable Permanent Magnet

#### **Optimag E**



Electronically Switchable Permanent Magnet (ESPM)

#### **Optimag P**



Pneumatically Switchable Permanent Magnet (PSPM)

#### **Product Selector**

A guide on how to use our standard products. Please speak to our sales

		Materia	l shape	F	Recomm		<b>naterial</b> nm	thickne	ss	
Product Type	Page	Flat	Round	1-4	5-8	8 - 12	12 - 20	20 +	50 +	Brigh
LM Lifters	11	~	V					~		V
UL+ Lifters	9	~	~					V		~
TP Lifters	12	~			V	~	<b>V</b>	V		~
90 Degree Lifter	15	~					<b>V</b>	V		~
Battery Lifters	16	~	~					V	V	~
Optimag E	17	~	~			V	<b>V</b>	V		~
Optimag P	18	V		~	V	V	<b>V</b>	~		~

Note: Please speak to our sales department on specific requirements. This table is to show a rough guide to our products.

#### Important Key factors to consider

A guidence on key considerations when choosing the correct product. Please contact our sales department for more information or for any specific requirements.

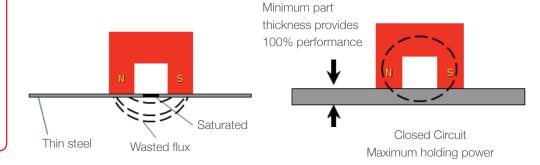
#### **Material Type**

The scale opposite highlights the effect material type has on clamping forces.



#### **Material Thickness**

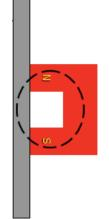
To achieve maximum clamping force minimum materials should be observed.





#### department for more information.

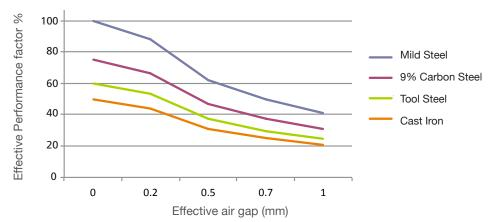
5	urface fini	sh		Actuation meth	od
	Black	Scaled	Manual	Electronically	Pneumatically
	~	~	V		
	V	~	<b>V</b>		
	V		<b>V</b>		
	V		<b>V</b>		
	~	~	<b>V</b>		
				<b>V</b>	
	V	~			<b>V</b>



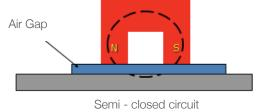
Please Note:- All specifications shown are based on a straight vertical lift. Should the load be rotated through 90° the safe working load will be reduced by 80% of the stated values.

#### Air Gaps

An air gap between the magnet and the load will also affect lifter performance. The chart below shows the general effect on different materials.



As the air gap increases the magnetic performance reduces.



Reduced holding power



## Ultraliftens The safest lift in the world

**Premier Range** 



- The premier manually switchable magnetic lifter
- Provides fast and efficient lifting
- A range of built in safety features
- Guaranteed 3:1 safety factor

**High performance** - "Rare Earth' magnet material provides high performance.

**No Running Costs** - No power required - no additional costs.

**Space Saving** - Access only required to the load's top face allowing more efficient use of storage and handling areas.

#### **Primary Safety**

**Safety Shim** – Ultralift Plus is the only permanent magnetic lifter to be supplied with a "safety shim" (internationally patented). This allows pre-testing of the load, irrespective of weight, material type, material thickness and surface condition. If it can be lifted with the safety shim in place, a 3:1 safety factor is guaranteed. This is ideal where the load, weight and size may vary.

#### **Primary Safety**

Lifting Eye – once the lifting eye is under tension with the load a patented mechanism locks the handle ensuring that the raised load cannot be released either deliberately or accidentally.



#### **Technical Data**

			Flat S	ection	Rour	nd Section						
Product	Unit Weight	Max Length of load	SWL*	Thickness Min.	SWL	Diameter Max.			<b>Dimen</b> mr			
	kg	mm	kg	mm	kg	mm	Α	В	C	D	E	F
UL0125+	4	1500	125	20	50	200	152	64	74	69	101	155
UL0250+	11	1500	250	25	100	300	218	94	96	92	155	214
UL0500+	27	1500	500	30	200	400	266	123	128	122	224	300
UL1000+	63	1500	1000	45	400	450	391	140	174	176	260	359
UL2000+	157	2000	2000	70	800	600	493	195	227	233	368	477

\* Safe working load





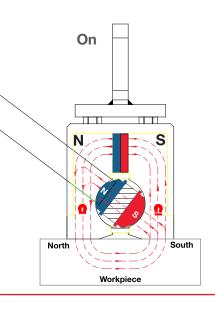
**Handle** - After releasing the safety mechanisms, the magnet can be released easily, by using one hand.

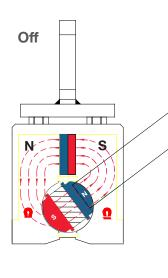
#### **Secondary Safety**

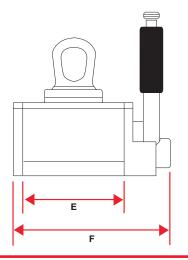
**Safety button** - A safety catch locks the handle in the "on" position. This prevents any accidental release of the load once engaged.

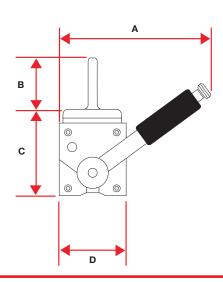
#### **How it works**

Manually rotating the handle changes the direction of the magnetic flux, thereby switching from on to off.









## Ultralift LM Economy Range

Safe, efficient, general purpose permanent magnetic lifter



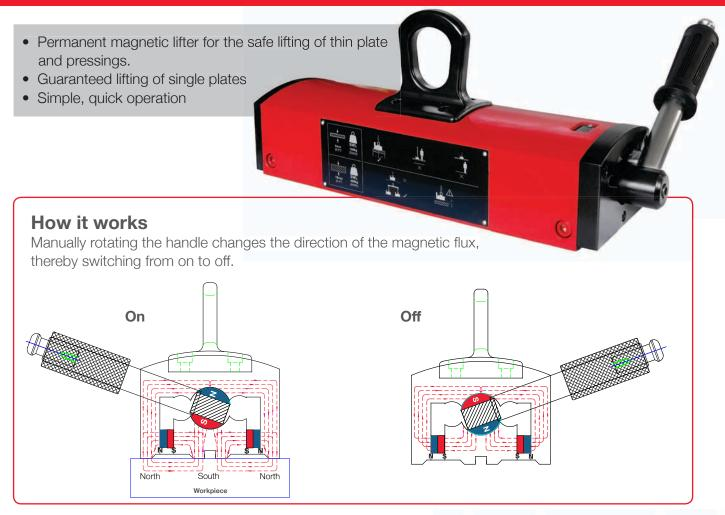
Product	Unit Weight	Max. Length of load	SWL*	Thickness Min.	SWL*	Diameter Max.			<b>Dimer</b> m			
	kg	mm	kg	mm	kg	mm	Α	В	C	D	E	F
LM0125	4.5	1500	125	20	50	250	150	54	62	76	110	150
LM0250	8.5	1500	250	25	100	300	210	76	72	90	165	200
LM0500	17.5	1500	500	30	200	400	281	103	88	106	225	243
LM1000	36.5	1500	1000	45	400	450	391	113	103	136	325	365
LM2000	79	2000	2000	70	800	600	483	170	132	186	400	526

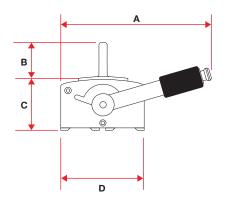
\*Safe working load

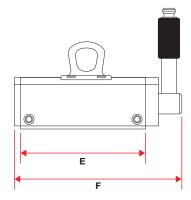


## **Ultralift TP**

## The thin plate specialist









				N	laterial T	hicknes	S								
	5mm 6mm 8mm							10	mm			<b>Dimen</b> mr			
Product	Unit Weight	<b>SWL</b> kg	Length Max.	<b>SWL</b> kg	Max.	<b>SWL</b> kg	Length Max.	<b>SWL</b> kg	Length Max.	A	В	С	D	E	F
TP150	8	75	1500	100	1500	150	1500	200	1500	181	52	74	100	150	202
TP300	15	150	2000	200	2000	300	2000	400	2000	181	52	74	100	300	352

## Choosing a Manually Switchable Permanent Magnetic lifter

The tables below is a guide to determine a typical safe working load and load dimensions for each lifter option.

Product	SWL* Flat	Max Length (X)	Max width (Y)							Mater	ial Thickr mm	ness (T)						
	kg	mm	material thicknesses shown).	5	6	7	8	9	10	15	20	25	30	45	60	70	80	100
Ultralif	ft Plus																	
UL0125+	125	1500		Х	Χ	Х	X	Χ	490	530	540	430	350	240	180	152	135	108
UL0250+	250	1500		Х	X	Х	Х	Х	688	791	820	860	700	480	360	305	270	216
UL0500+	500	1500		Х	Х	Х	Х	Х	700		1260	1330	1400	960	720	610	540	432
UL1000+	1000	1500		Х	Х	Х	Х	Х	Х	600	755	910	1200	1500	1440	1220	1080	864
UL2000+	2000	2000		Х	Х	Х	Х	Х	Х	Х	Х	Х	700	1290	1750	1850	1610	1290

Ultrali	ft LM																
LM0125	125	1500	Х	X	Х	X	X	490	530	540	430	350	240	180	152	135	108
LM0250	250	1500	Х	X	Х	X	X	688	791	820	860	700	480	360	305	270	216
LM0500	500	1500	Χ	Χ	Χ	X	X	700		1260	1330	1400	960	720	610	540	432
LM1000	1000	1500	Χ	Χ	Χ	Х	Х	Х	600	755	910	1200	1500	1440	1220	1080	864
LM2000	2000	2000	Χ	Х	X	Х	Х	Х	X	Х	X	700	1290	1750	1850	1610	1290

Product	SWL* Flat	Max Length (X)	Max width (Y) (At material				Mate	erial Thick mm		)		
	kg	mm	thicknesses shown).	5	6	7	8	9	10	15	20	25
111419	(: TD											

#### Ultralift TP

Flat parts

TP150	200	1500	1300	1440	1500	1500	1500	1500	1150	860	680
TP300	400	2000	2000	2000	2000	2000	2000	2000	1720	1290	1030

#### **Round parts**

Dunding	SWL Round*	Max Length	Max width (Y)					eter (D)			
Product	kg	(X) mm	(At material thicknesses shown).	50	100	200	300	400	450	500	600
<b>Ultralift Plus</b>											
UL0125+	50			1600	820	200	X	Χ	Х	Х	Х
UL0250+	100			3500	1640	400	180	Х	Х	Х	Х
UL0500+	200			3500	3280	800	360	210	Х	Х	Х
UL1000+	400			Х	4000	1600	720	420	308	Х	Х
UL2000+	800			Х	Х	3200	1480	840	616	370	Х
Ultralift LM											
LM0125	50			1600	820	200	X	X	X	X	X
LM0250	100			3500	1640	400	180	X	X	X	X
LM0500	200			3500	3280	800	360	210	X	X	X
LM1000	400			Х	4000	1600	720	420	308	Χ	Х

Recommended use shown in WHITE.

800

\*\*\*\*RED shows typical reduction in load due to thickness of material. X - Cannot be used for stated dimensions.\*\*\*\*

This chart is to assist but once material thickness is identified maximum length can be shorter and width can be greater providing total area remains the same per magnet. Once length / width (total area) exceeds the recommended dimensions for the thickness, additional magnets should be used. (See over page). Number of magnets will continue to increase pro rata to plate size. Always position magnets to suit thickest material. Contact our sales department for more information or for any specific requirements.

1480



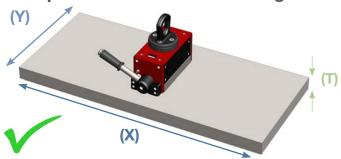
LM2000

<sup>\*</sup> Based on mild steel and bright finish.

## **Do's and Don'ts**

## Positioning the lifter

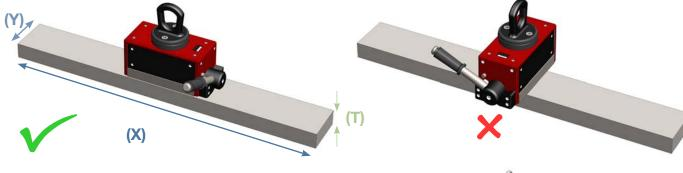
#### Component wider than the length of the magnet





Magnet across increases clamping at possible point of peel.

#### Component width less than the magnet length

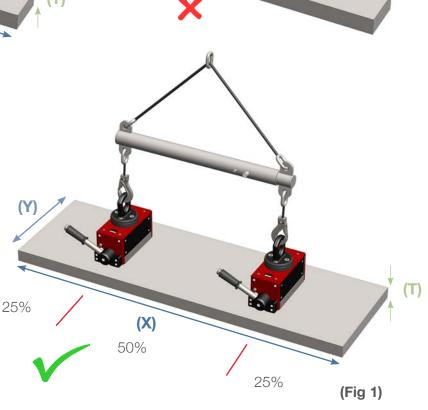


## Parts longer than maximum recommended length

Once Max length or Max SWL is reached multiple magnets must be used. Ideal positioning shown. **(Fig 1)** 


Contact our sales department for more information or for any specific requirements.

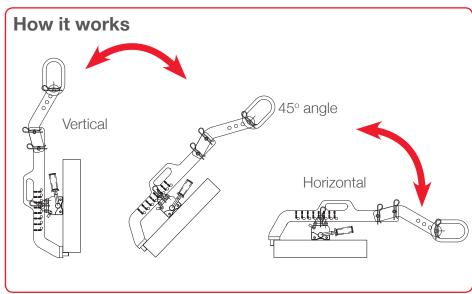
Lifting beams are available on request, please speak to our sales team for more information.



## 90° Disc and Plate Lifter

- Cost effective lifting frame with permanent lifting magnet.
- Ideal for lifting and rotating steel discs and plates in positioning and machine loading applications.
- Full adjustment and built in safety features.







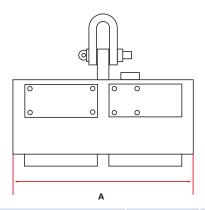
#### **Technical Data**

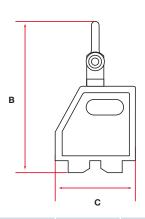
Product	SWL	Load thickness Min.	Load thickness Max.	Load Diameter Min.	Load Diameter Max.
	kg	mm	mm	mm	mm
LF125	125	20	55	250	600
LF250	250	30	80	300	700
LF500	500	40	125	350	800
LF1000	1000	50	160	500	1000

90° lifter can lift round and rectangular items.

## **Battery Activated Magnetic Lifter**







Product	Load profile	Unit Weight	SWL	Diameter Min.	Diameter Max.		<b>Dimensions</b> mm	
		kg	kg	mm	mm	A	В	С
EPML1250R	Round	175	1250	200	400	690	530	280
EPML3000	Flat	164	3000	N/A	N/A	690	530	280

## Optimag E

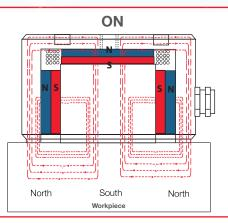
Electronically switchable permanent magnets (ESPM)

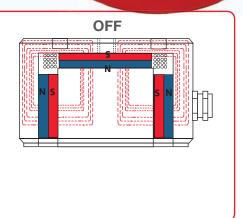


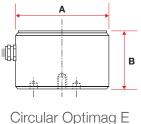
#### How it works

A single pulse of power switches the magnet by reversing the magnetic poles and in doing so changes the magnetic flux direction to hold or release the load.

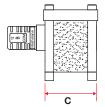
Magnetism is channelled to provide a deeper magnetic field making it ideal for thicker materials

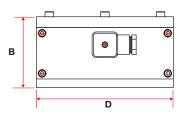












10.8 8 -

Rectangular Optimag E

ESPM Controller unit

Product	Lifting	SWL		<b>Dimensions</b> mm			
	mm	kg	Α	В	С	D	kg
Circular							
ESPM80	Flat	85	80	55	N/A	N/A	1.8
ESPM100	Flat	150	105	62	N/A	N/A	3
ESPM125	Flat	250	130	80	N/A	N/A	6
ESPM150	Flat	400	155	80	N/A	N/A	8.8
Rectangular							
Optimag E164RF	Flat	42	N/A	83	40	160	2.8
Optimag E166RF	Flat	84	N/A	83	60	160	3.8
Optimag E177RF	Flat	234	N/A	130	74	170	10.4
Optimag E164RR	Round	37	N/A	83	40	160	2.9
Optimag E166RR	Round	75	N/A	83	60	160	4
Optimag E177RR	Round	234	N/A	135	74	170	10.6

Voltage	Rating	<b>Dimensions</b> mm				
V		Width	Height	Depth		
240	50	300	300	155		
240	100	300	300	155		
240	180	400	300	155		
N/A	N/A	112	65	55		
N/A	N/A	112	65	55		
	240 240 240 240 N/A	v 240 50 240 100 240 180 N/A N/A	v Width  240 50 300  240 100 300  240 180 400  N/A N/A 112	v         Width         Height           240         50         300         300           240         100         300         300           240         180         400         300           N/A         N/A         112         65		

## Optimag P

Pneumatically switchable permanent magnets (PSPM)

• Ideal for rigid, thin or perforated pressings or sheet

 Suitable for loads with rough, uneven or painted surfaces

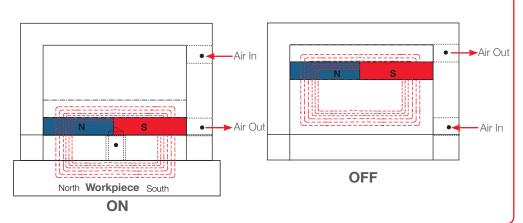
 Failsafe operation - lose air clamping hold is retained

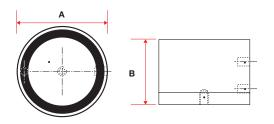
 Ideal for material thicknesses from 2mm thick



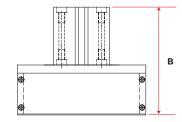
#### How it works

A pulse of air moves the magnet pack up and down thereby directing the magnetic flux into or away from the load. The air is required only for switching, a constant air source is not required during clamping.

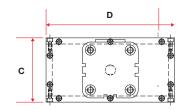












Product	Lifting	SWL			Unit Weight		
Product	mm	kg	Diameter A	Height B	Width C	Length D	kg
Circular							
PSPM100	Flat	18.8	100	85	N/A	N/A	1.50
PSPM125	Flat	29	125	93	N/A	N/A	2.60
PSPM150	Flat	59	153	109	N/A	N/A	4.40
Rectangular							
Optimag 1020P	Flat	75	N/A	168	100	200	6
Optimag 2030P	Flat	100	N/A	180	300	200	12

## Choosing the correct product (ESPM and PSPM)

The tables below is a guide to determine a typical safe working load and load dimensions for each product.

#### **Optimag E**

Product	Load Profile	Max. SWL	Rating	Max. length	Max width (Y)			Material Thickness (T)						
	kg	kg		(X)	material thicknesses shown).	8	10	15	20	30	40	50	60	
Circular														
ESPM80	Flat	85	3.5	750		500	500	500	731	487	365	292	243	
ESPM100	Flat	150	5	1000		750	750	750	800	645	484	387	323	
ESPM125	Flat	250	9	1200		1000	1000	1000	1200	896	672	538	448	
ESPM150	Flat	400	12	1500		1200	1200	1200	1500	1147	1075	774	806	
Rectangular														
Optimag 164RF	Flat	42	6	600		600	600	600	452	301	226	180	150	
Optimag 166RF	Flat	84	11	800		800	800	800	677	452	339	271	226	
Optimag 177RF	Flat	234	10	1500		1500	1500	1342	1006	670	503	403	335	

Product	Load Profile	Max. SWL	Rating	length	Diameters (D)								
		kg		(X)	30	40	50	60	80	100	120	150	200
Optimag 164RR	Round	37	6		1400	550	480	Х	Х	Х	Х	Х	X
Optimag 166RR	Round	75	11		1500	1500	1490	1190	650	390	Х	Х	X
Optimag 177RR	Round	234	10		N/A	N/A	N/A	1500	1400	1200	1000	820	450

#### Optimag P

Product	Load Profile	Max. SWL	Max. Length	Max. width (Y) (At Material Thickness (T) mm						
Product	kg	<b>(X)</b> mm	material thicknesses shown above).	3	5	8	10	15	20	
PSPM100	Flat	18.8	750		750	630	404	324	216	162
PSPM125	Flat	29	800		800	800	590	474	320	240
PSPM150	Flat	59	1000		1000	1000	952	761	507	381
PSPM200	Flat	106	1200		1200	1200	1200	1140	760	570

Recommended use shown in WHITE.

\*\*\*\*RED shows typical reduction in load due to thickness of material. X - Cannot be used for stated dimensions.\*\*\*\*

All details above are based upon the mild steel bright finish, if material is different please refer to material and air gap information page.

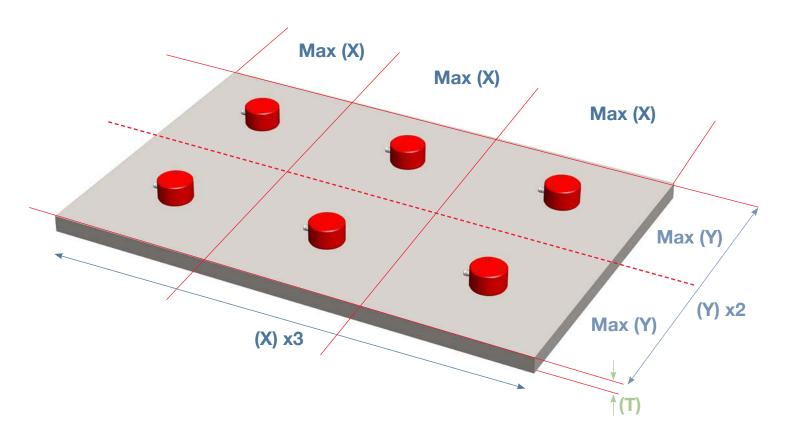
The chart is to assist but once material thickness is identified maximum length can be shorter and width can be greater providing total area remains the same per magnet.

Once length / width (total area) exceeds the recommended dimensions for the thickness, additional magnets should be used. (See facing page). Number of magnets will continue to increase pro-rata to plate size. Always position magnets to suit thickest material. Contact our sales department for more information or for any specific requirements.

## Using multiple lifters

Positioning the ESPM or PSPM lifter

Once the load dimensions exceed the maximum stated, mulitple lifters must be used. Ideal positioning is shown below.





Rectangular Optimag E is supplied for lifting flat and round material. These can be supplied with V pole extensions.

## DLHONLINE **Handling Accessories**

## Sheet separators

- Safe, fast, efficient removal of single sheets of steel, or pressings from stacks.
- Prevents lifting of two sheets together.
- Range of options for most situations including switchable units designed for high speed / high volume production lines.
- Ideal for use with Eclipse Magnetics lifting magnets.

Easily separates the top item from a stack of sheet steel or pressed products from the rest of the stack ready for automated or manual removal.

Typically separates material from **0.2mm to 3mm thick** but almost any shape or size can be accommodated by products in our range.
Separation ability can be reduced if oil or treated oil is present on the sheets.



It's important to order the correct size of separator for the size of material to be separated. If the items are half the width of the separator the top items can flip onto the face of the separator instead of being separated.

#### **Technical Data**

Product	Width	Height	Depth	Mounting hole size	Weight per pair
	mm	mm	mm	mm	kg
E913	73	76	65	M8	1.40
E914	92	102	76	M8	3.10
E915	113	152	89	M10	6.75

Product	Magnetic material	Mounting hole size	Height
		mm	mm
Ceramic			
SF100/C	Ceramic	50	100
SF200/C	Ceramic	50	200
SF300/C	Ceramic	50	300
SF400/C	Ceramic	50	400
SF500/C	Ceramic	50	500
Rare Earth			
SF100/R	Rare Earth	50	100
SF200/R	Rare Earth	50	200
SF300/R	Rare Earth	50	300
SF400/R	Rare Earth	50	400
SF500/R	Rare Earth	50	500



Industrial made to order magnetic sheet separator

All above ranges are 100mm wide, 50mm thick

## **Service and maintenance**


Full inspection and certification

**All lifting systems should be serviced every 6 months by a competent person.** Our fully trained engineers provide a full inspection and certification service. (Please refer to local territory guidelines for inspection requirements).

#### **Periodic inspection**

If the lifting magnet is being used in the EU then it must be inspected and maintained in accordance with the requirements of PUWER (1998) (UK Regulations).

For areas outside the EU the lifter must be inspected and maintained in compliance with the applicable standards for suspended load handling. Should the data plates become detached or damaged please contact your supplier immediately for replacement plates.



#### Other Products

In addition to our lifting and handling range, Eclipse Magnetics manufacture a wide range of high performance magnetic products for diverse applications.



Sub-micron filtration for industrial fluids



Workholding systems



Magnetic aids for workshop & general engineering applications



Magnetic materials & assemblies





Foreign body removal separation & detection systems



Heating system filters

#### Eclipse Magnetics Worldwide

#### Europe

Atlas Way Sheffield S4 700 England

T +44 (0)114 225 0600 **F** +44 (0)114 225 0525

europe@eclipsemagnetics.com

#### **Americas**

442 Millen Road, Unit 9, Stoney Creek Ontario, L8E 6H2, Canada

**T** +1 905-664-5585 **F** +1 905-664-7090

americas@eclipsemagnetics.com

#### Middle East / Australasia / Asia

No. 168 Chengjian Road Minhang District Shanghai PR China

**T** +86 21 6434 8600 \*150 F +86 21 6434 6488 asia@eclipsemagnetics.com

Representative:

#### **DLHONLINE**

DALE LIFTING HANDLING SPECIALISTS

TEL: 0161 223 1990 EMAIL: sales@dale-lifting.co.uk

www.eclipsemagnetics.com

www.dlhonline.co.uk for sales and quotes

**Eclipse Magnetics Ltd** 

Atlas Way, Sheffield, S4 7QQ, England **T** +44 (0)114 225 0600 **F** +44 (0)114 225 0525 info@eclipsemagnetics.com www.eclipsemagnetics.com









